Student statistics of the NWU Potchefstroom Campus

Management Information Report

B-INLIG@nwu.ac.za
+27 (0)18 299 4864

Run date 2013/06/04 22:19

NORTH-WEST UNIVERSITY ®
YUNIBESITI YA BOKONE-BOPHIRIMA
NOORDWES-UNIVERSITEIT
INSTITUTIONAL OFFICE

Number of students enrolled per campus

Campus		2007	2008	2009	2010	2011	2012	2013
		Final	Final	Final	Final	Final	Final	Not Final
		2007-12	2008-12	2009-12	2010-12	2011-12	2012-12	2013-05
Potchefstroom	Contact	15,483	15,875	16,953	17,867	18,783	19,673	19,835
	Distance	17,229	19,299	21,307	24,098	23,111	22,725	30,549
	Subtotal	**32,712**	**35,174**	**38,260**	**41,965**	**41,894**	**42,398**	**50,384**
Total		**32,712**	**35,174**	**38,260**	**41,965**	**41,894**	**42,398**	**50,384**

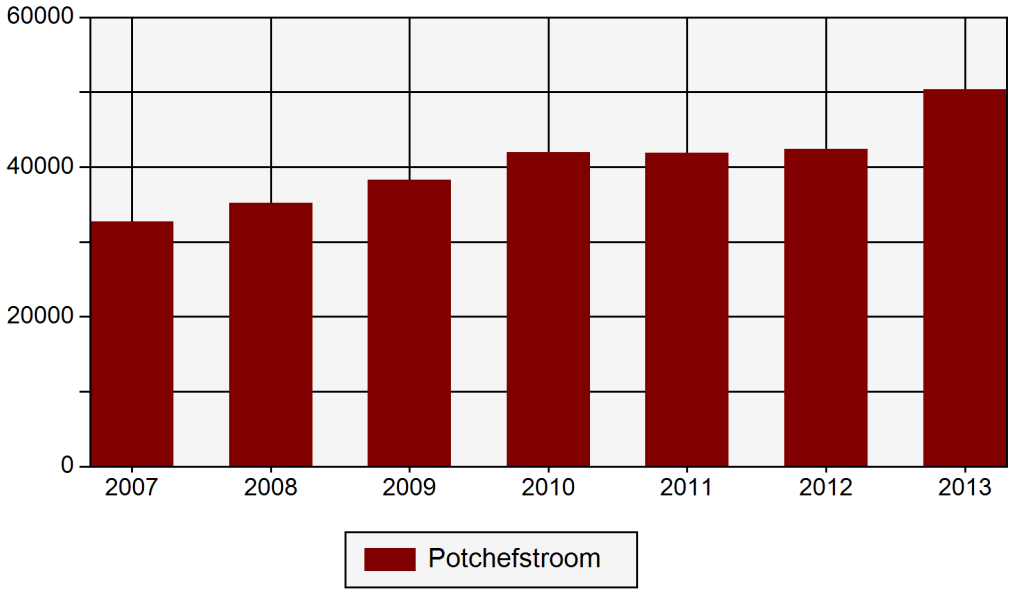

Student statistics of the NWU Potchefstroom Campus

Management Information Report

B-INLIG@nwu.ac.za
+27 (0)18 299 4864

NORTH-WEST UNIVERSITY ®
YUNIBESITI YA BOKONE-BOPHIRIMA
NOORDWES-UNIVERSITEIT
INSTITUTIONAL OFFICE

Run date 2013/06/04 22:19

Number of students enrolled per gender

Gender	2007	2008	2009	2010	2011	2012	2013
	Final	Final	Final	Final	Final	Final	Not Final
	2007-12	2008-12	2009-12	2010-12	2011-12	2012-12	2013-05
Female	21,282	23,359	25,662	28,379	28,344	28,984	34,374
Male	11,430	11,815	12,598	13,586	13,549	13,413	16,009
Unknown					1	1	1
Total	**32,712**	**35,174**	**38,260**	**41,965**	**41,894**	**42,398**	**50,384**

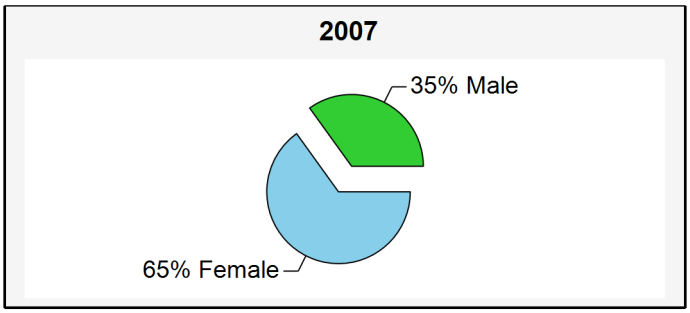

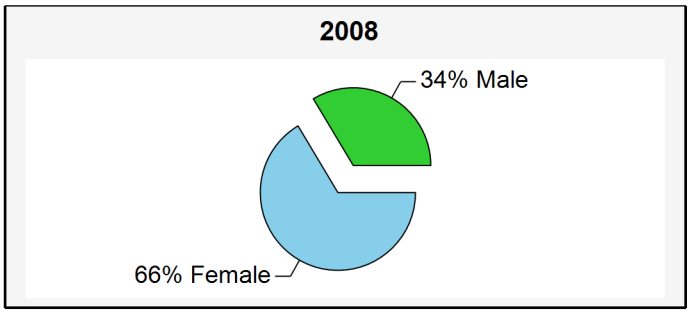

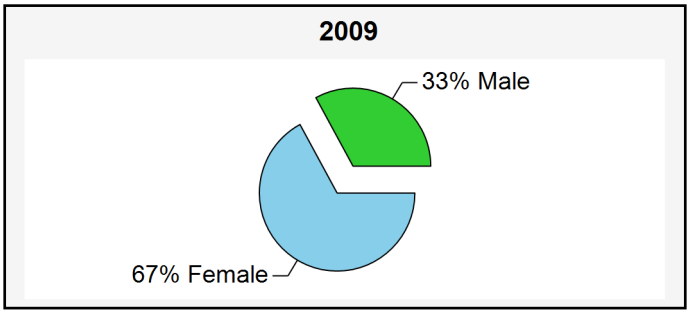

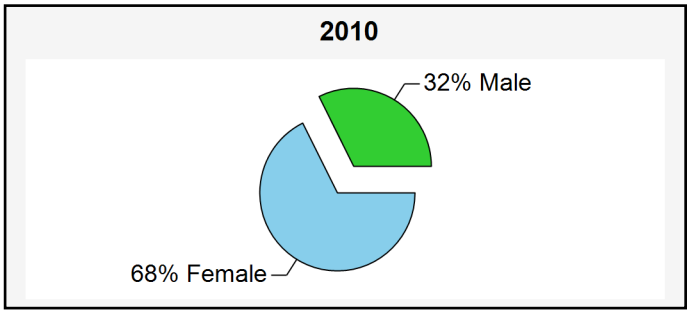

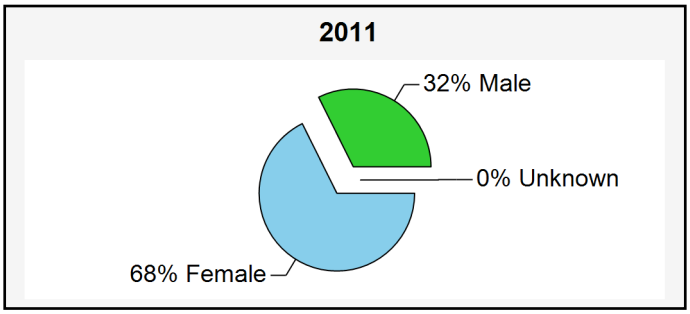

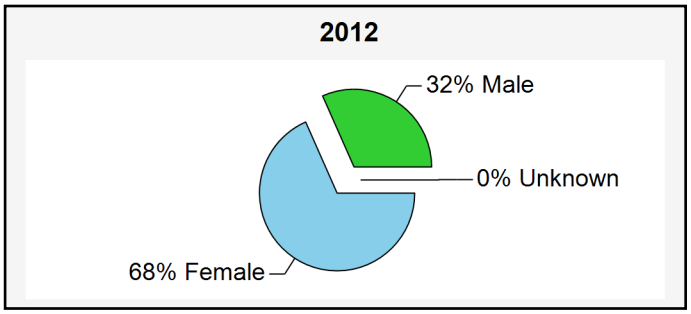

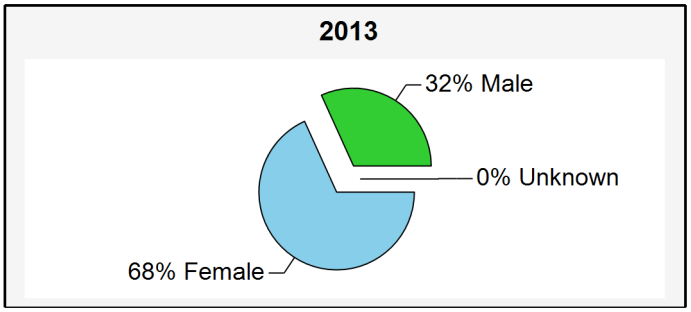

Student statistics of the NWU Potchefstroom Campus

Management Information Report

B-INLIG@nwu.ac.za
+27 (0)18 299 4864

NORTH-WEST UNIVERSITY ®
YUNIBESITI YA BOKONE-BOPHIRIMA
NOORDWES-UNIVERSITEIT
INSTITUTIONAL OFFICE

Run date 2013/06/04 22:19

Number of students enrolled per qualification group

Qualification group	2007	2008	2009	2010	2011	2012	2013
	Final	Final	Final	Final	Final	Final	Not Final
	2007-12	2008-12	2009-12	2010-12	2011-12	2012-12	2013-05
Occasional student	146	136	121	123	110	121	101
Postgraduate	7,639	8,752	10,677	12,071	12,317	11,913	13,681
Undergraduate	24,927	26,286	27,462	29,771	29,467	30,364	36,602
Total	**32,712**	**35,174**	**38,260**	**41,965**	**41,894**	**42,398**	**50,384**

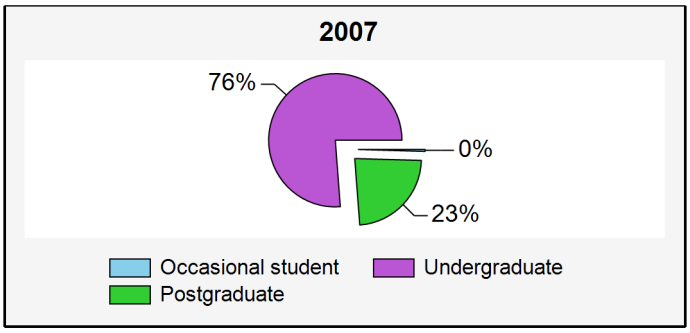

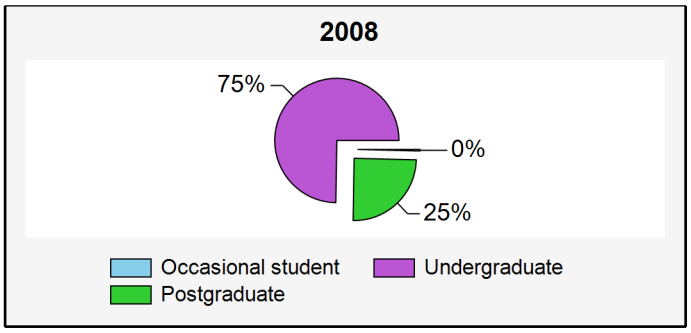

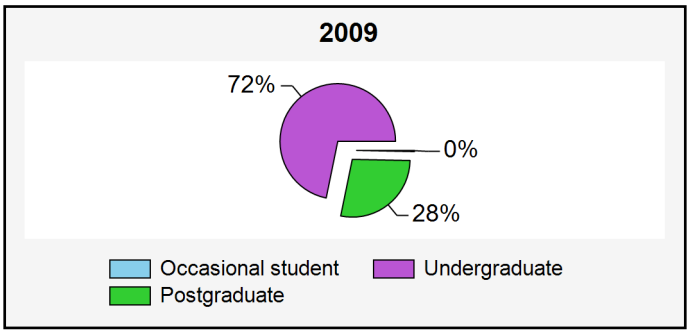

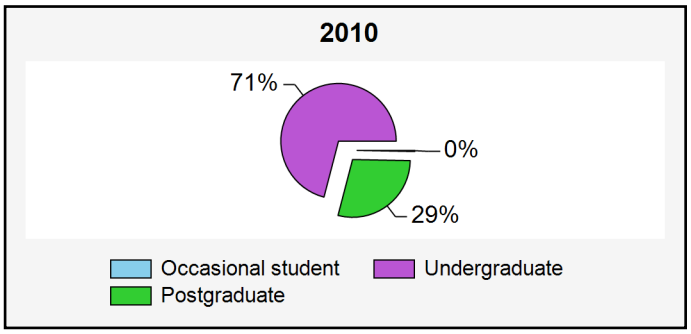

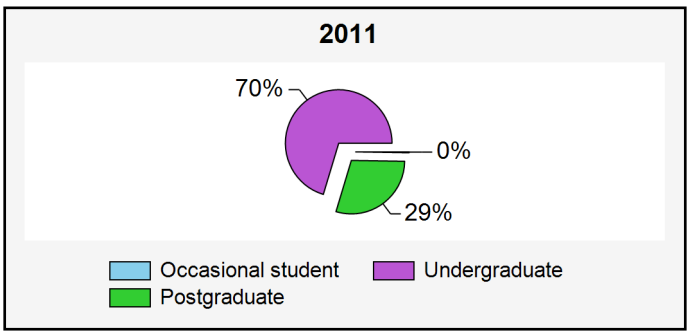

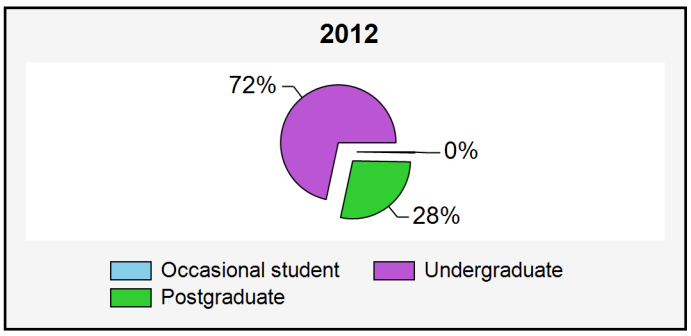

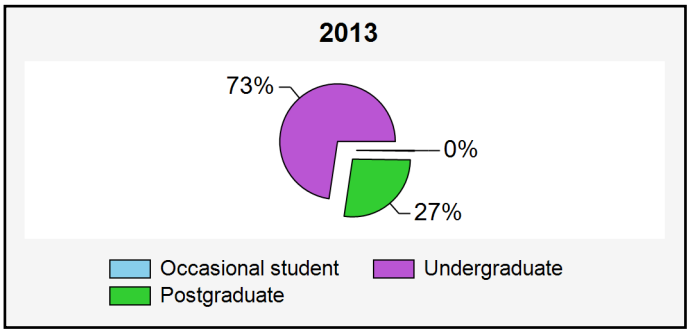

Student statistics of the NWU Potchefstroom Campus

Management Information Report

B-INLIG@nwu.ac.za
+27 (0)18 299 4864

NORTH-WEST UNIVERSITY ®
YUNIBESITI YA BOKONE-BOPHIRIMA
NOORDWES-UNIVERSITEIT
INSTITUTIONAL OFFICE

Run date 2013/06/04 22:19

Number of students enrolled per race

Race	2007	2008	2009	2010	2011	2012	2013
	Final	Final	Final	Final	Final	Final	Not Final
	2007-12	2008-12	2009-12	2010-12	2011-12	2012-12	2013-05
Asian	609	482	289	293	307	311	316
Black	16,145	17,869	19,390	22,418	22,021	21,966	29,710
Coloured	1,234	1,483	1,795	2,032	2,176	2,354	2,955
Other	12	20	2	2,679	13	2,466	5
White	14,712	15,320	16,784	14,543	17,377	15,301	17,398
Total	**32,712**	**35,174**	**38,260**	**41,965**	**41,894**	**42,398**	**50,384**

2007

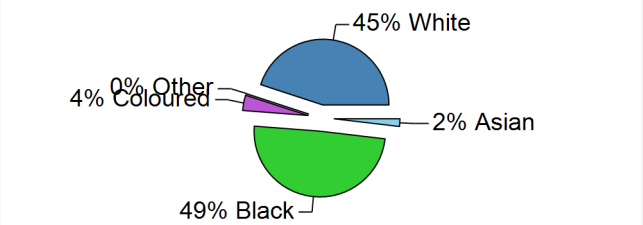

2008

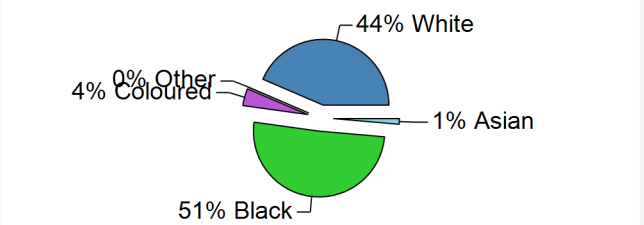

2009

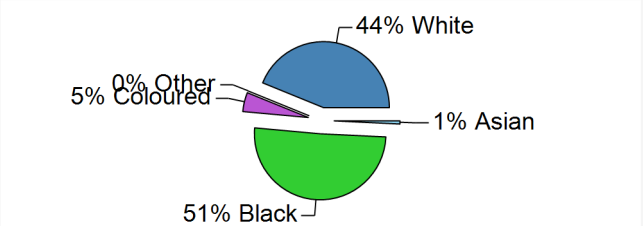

2010

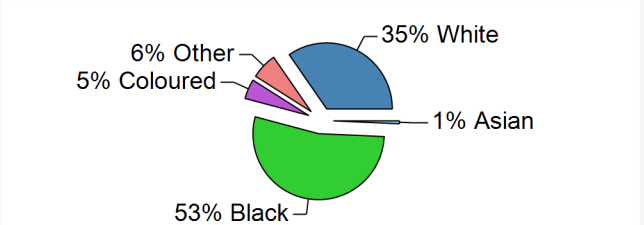

2011

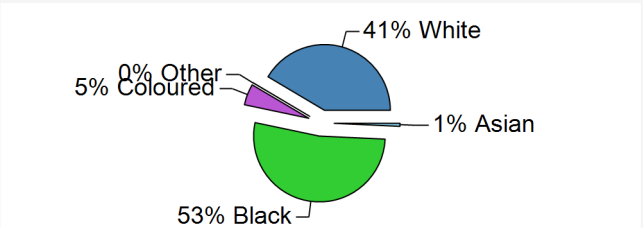

2012

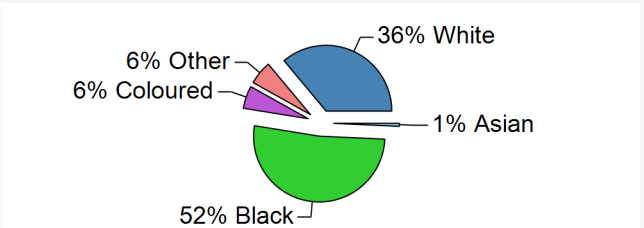
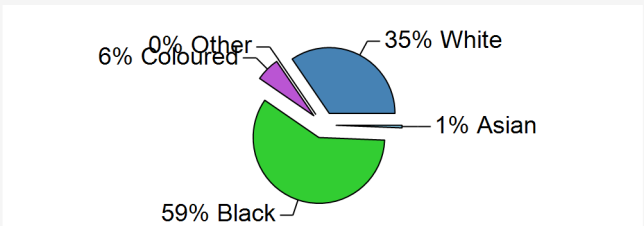
2013