Student statistics of the North-West University

Management Information Report

B-INLIG@nwu.ac.za
+27 (0)18 299 4864

Run date 2015/04/01 14:35

Number of students enrolled per campus

Campus		2009	2010	2011	2012	2013	2014	2015
		Final	Final	Final	Final	Final	Not Final	Not Final
		2009-12	2010-12	2011-12	2012-12	2013-12	2014-12	2015-03
Potchefstroom	Contact	16,953	17,867	18,783	19,632	20,285	21,059	20,615
	Distance	21,307	24,098	23,111	22,706	23,465	24,504	30,636
	Subtotal	**38,260**	**41,965**	**41,894**	**42,338**	**43,750**	**45,563**	**51,251**
Vaal Triangle	Contact	3,660	4,334	5,186	6,040	6,440	6,354	6,435
	Distance	846	879	350	117	71	224	557
	Subtotal	**4,506**	**5,213**	**5,536**	**6,157**	**6,511**	**6,578**	**6,992**
Mafikeng	Contact	6,240	7,042	7,694	8,715	9,470	9,779	9,955
	Distance	1,583	1,512	1,517	1,542	1,244	1,248	678
	Subtotal	**7,823**	**8,554**	**9,211**	**10,257**	**10,714**	**11,027**	**10,633**
Total		**50,589**	**55,732**	**56,641**	**58,752**	**60,975**	**63,168**	**68,876**

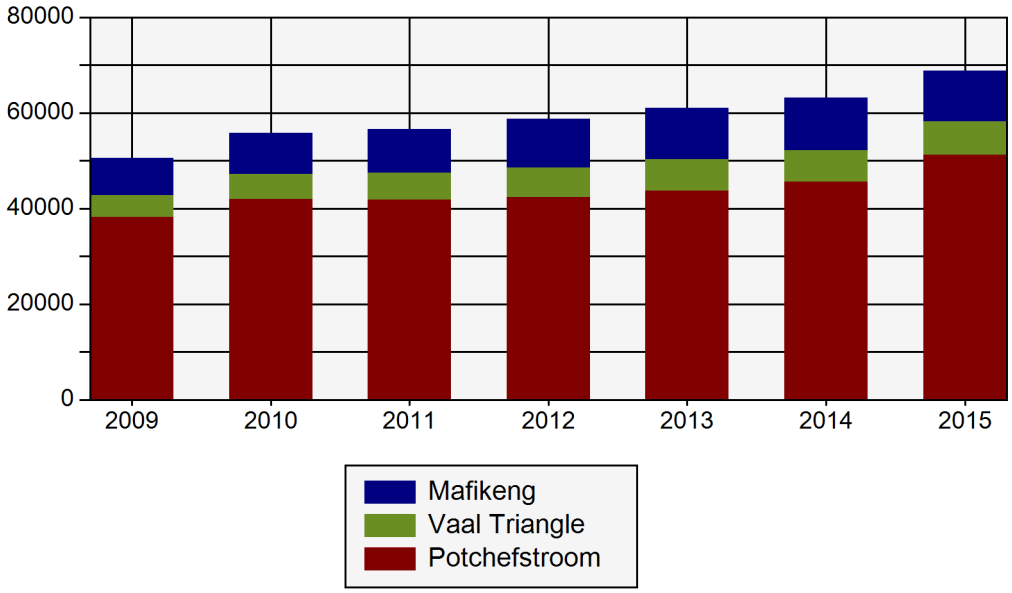

Student statistics of the North-West University

NORTH-WEST UNIVERSITY ®
YUNIBESITI YA BOKONE-BOPHIRIMA
NOORDWES-UNIVERSITEIT
INSTITUTIONAL OFFICE

Management Information Report

B-INLIG@nwu.ac.za
+27 (0)18 299 4864

Run date 2015/04/01 14:35

Number of students enrolled per gender

Gender	2009	2010	2011	2012	2013	2014	2015
	Final	Final	Final	Final	Final	Not Final	Not Final
	2009-12	2010-12	2011-12	2012-12	2013-12	2014-12	2015-03
Female	33,393	37,002	37,512	39,108	40,773	42,650	46,035
Male	17,196	18,730	19,128	19,643	20,202	20,518	22,841
***Unknown**			1	1			
Total	**50,589**	**55,732**	**56,641**	**58,752**	**60,975**	**63,168**	**68,876**

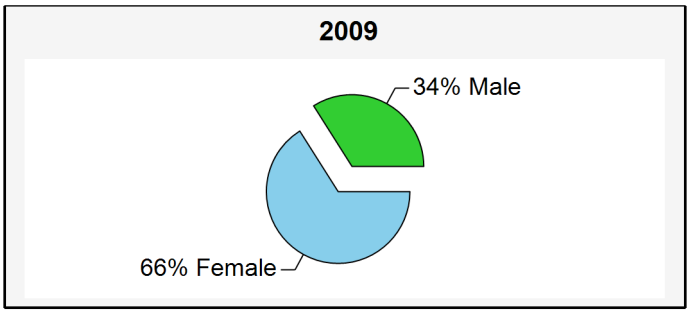

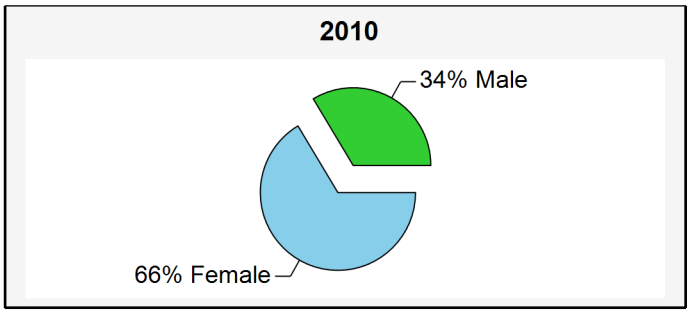

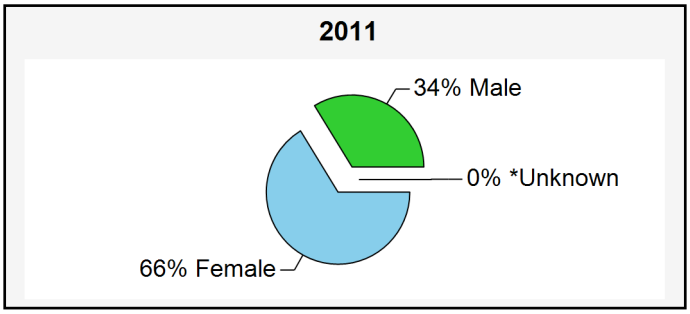

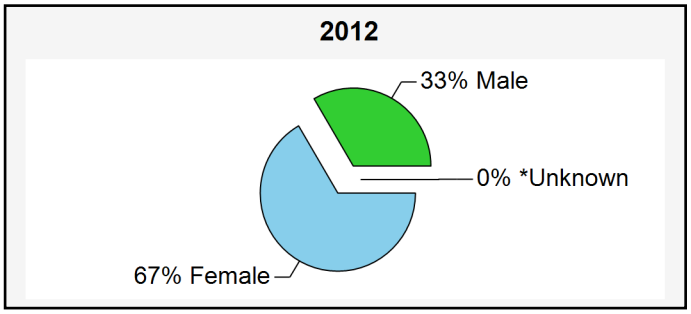

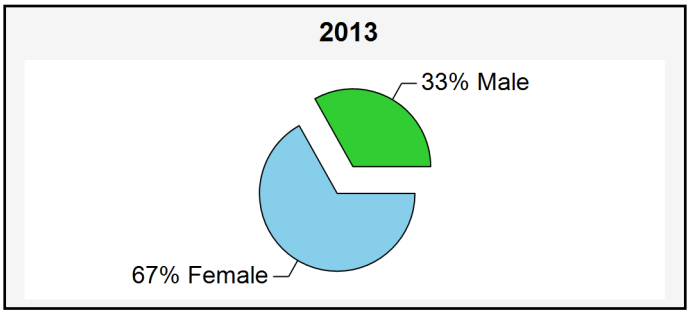

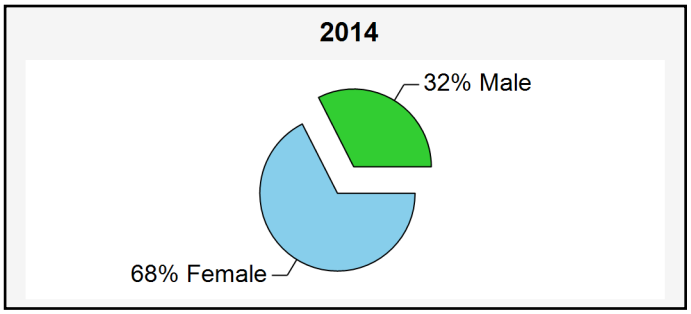

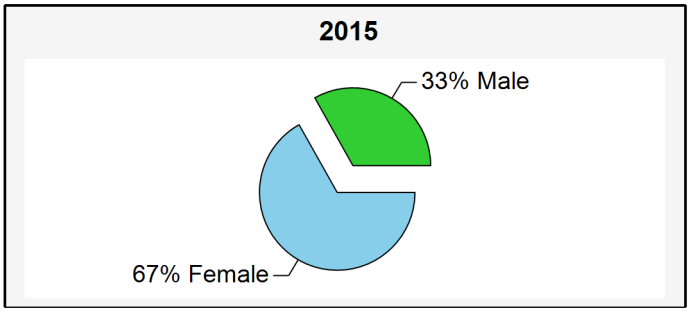

Student statistics of the North-West University

NORTH-WEST UNIVERSITY ®
YUNIBESITI YA BOKONE-BOPHIRIMA
NOORDWES-UNIVERSITEIT
INSTITUTIONAL OFFICE

Management Information Report

B-INLIG@nwu.ac.za
+27 (0)18 299 4864

Run date 2015/04/01 14:35

Number of students enrolled per qualification group

Qualification group	2009	2010	2011	2012	2013	2014	2015
	Final	Final	Final	Final	Final	Not Final	Not Final
	2009-12	2010-12	2011-12	2012-12	2013-12	2014-12	2015-03
Occasional student	169	177	155	179	201	209	188
Postgraduate	12,608	14,131	14,575	14,217	13,637	13,192	14,776
Undergraduate	37,812	41,424	41,911	44,356	47,137	49,767	53,912
Total	**50,589**	**55,732**	**56,641**	**58,752**	**60,975**	**63,168**	**68,876**

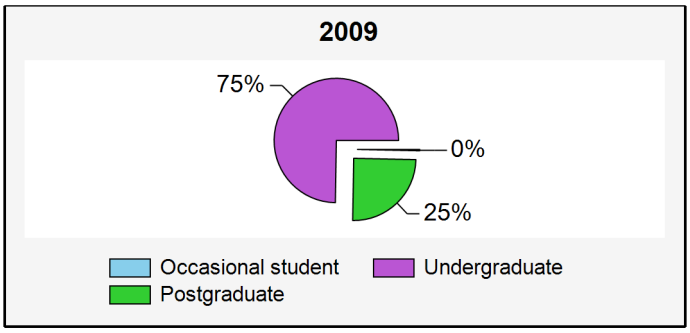

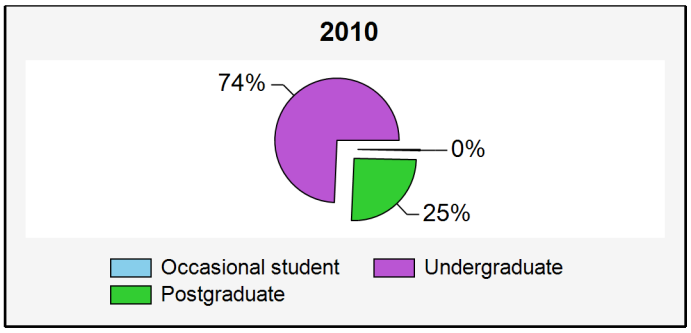

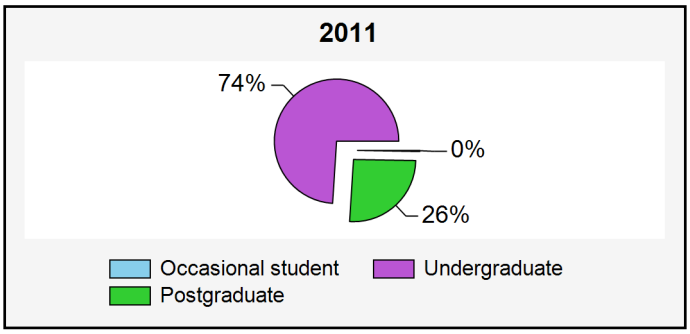

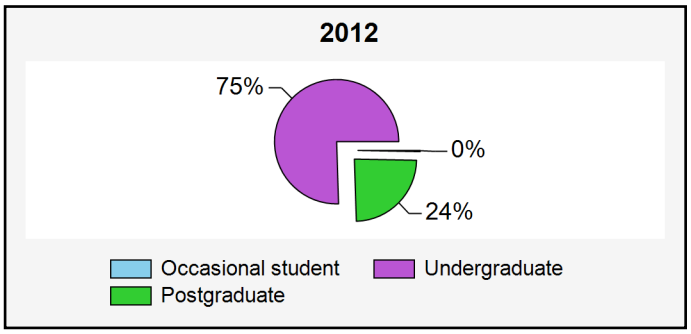

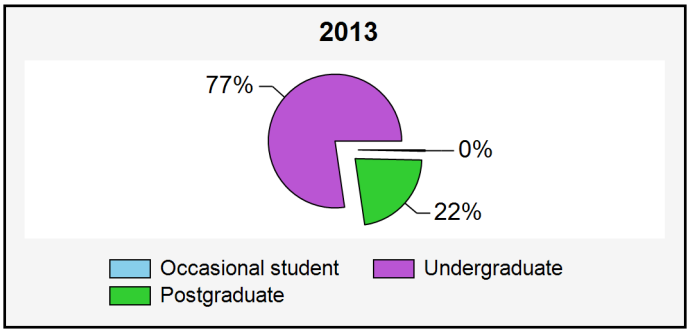

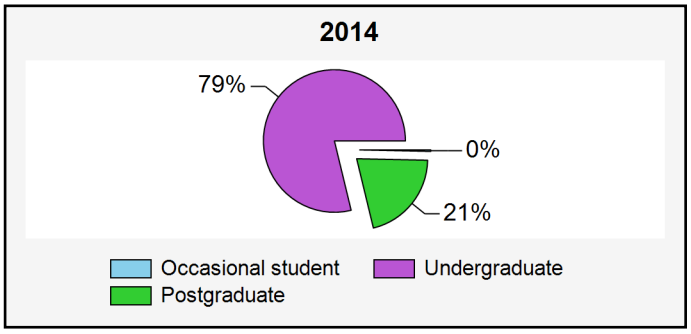

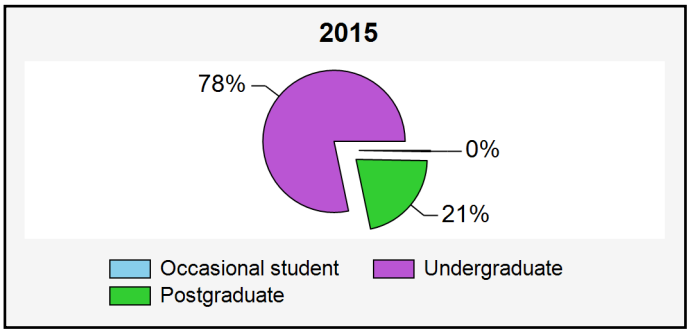

Student statistics of the North-West University

Management Information Report

B-INLIG@nwu.ac.za
+27 (0)18 299 4864

NORTH-WEST UNIVERSITY ®
YUNIBESITI YA BOKONE-BOPHIRIMA
NOORDWES-UNIVERSITEIT
INSTITUTIONAL OFFICE

Run date 2015/04/01 14:35

Number of students enrolled per race
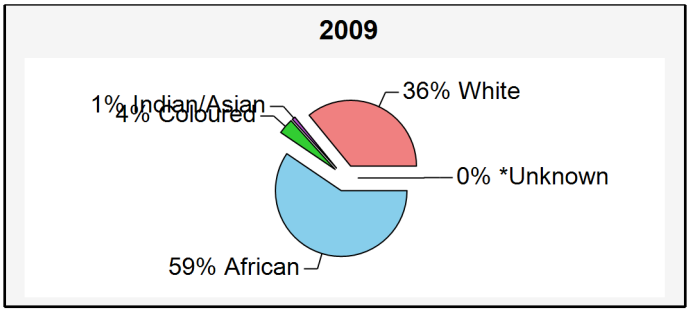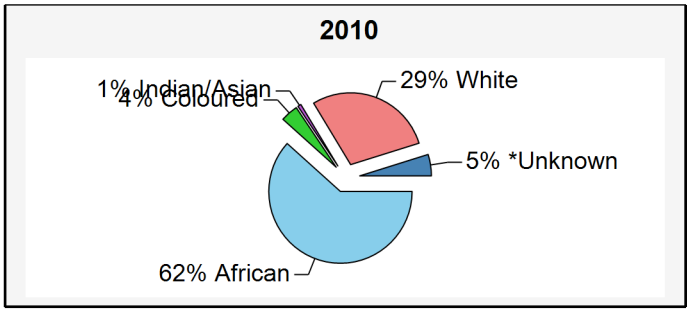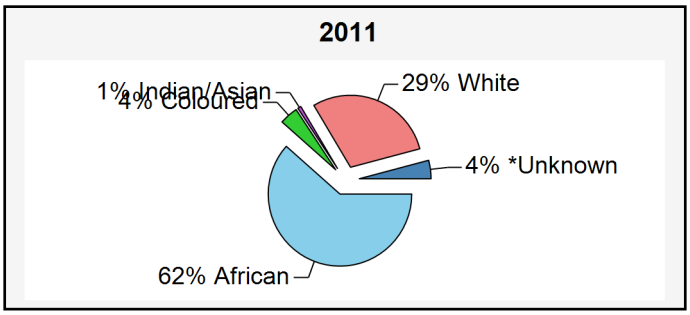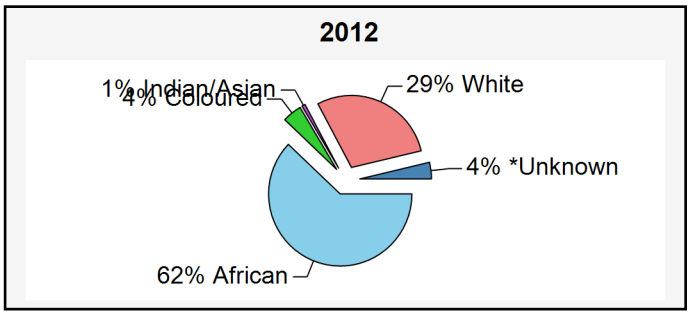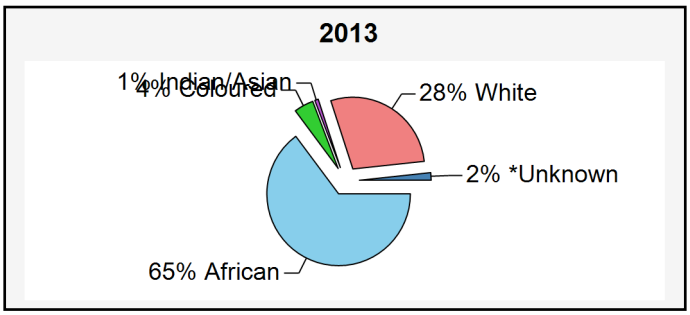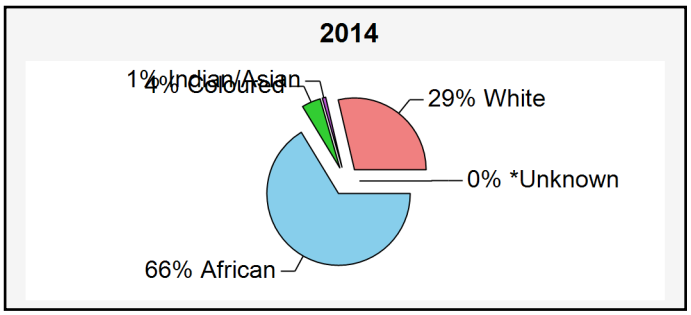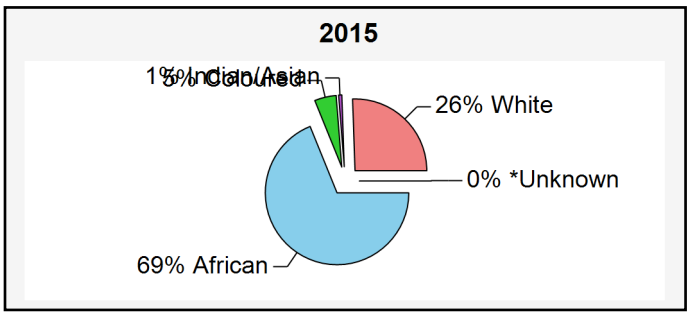
Race	2009	2010	2011	2012	2013	2014	2015
	Final	Final	Final	Final	Final	Not Final	Not Final
	2009-12	2010-12	2011-12	2012-12	2013-12	2014-12	2015-03
African	30,095	34,356	34,860	36,487	39,523	41,875	47,432
Coloured	1,921	2,199	2,360	2,568	2,684	2,703	3,358
Indian/Asian	408	423	425	448	485	490	495
White	18,160	16,066	16,656	17,064	17,242	18,093	17,587
***Unknown**	5	2,688	2,340	2,185	1,041	7	4
Total	**50,589**	**55,732**	**56,641**	**58,752**	**60,975**	**63,168**	**68,876**